

Nafems NA Regional Summit 2008

2020 Vision of engineering analysis and simulation

Thomas Weninger
Thomas.Weninger@esi-group.com





Milestones



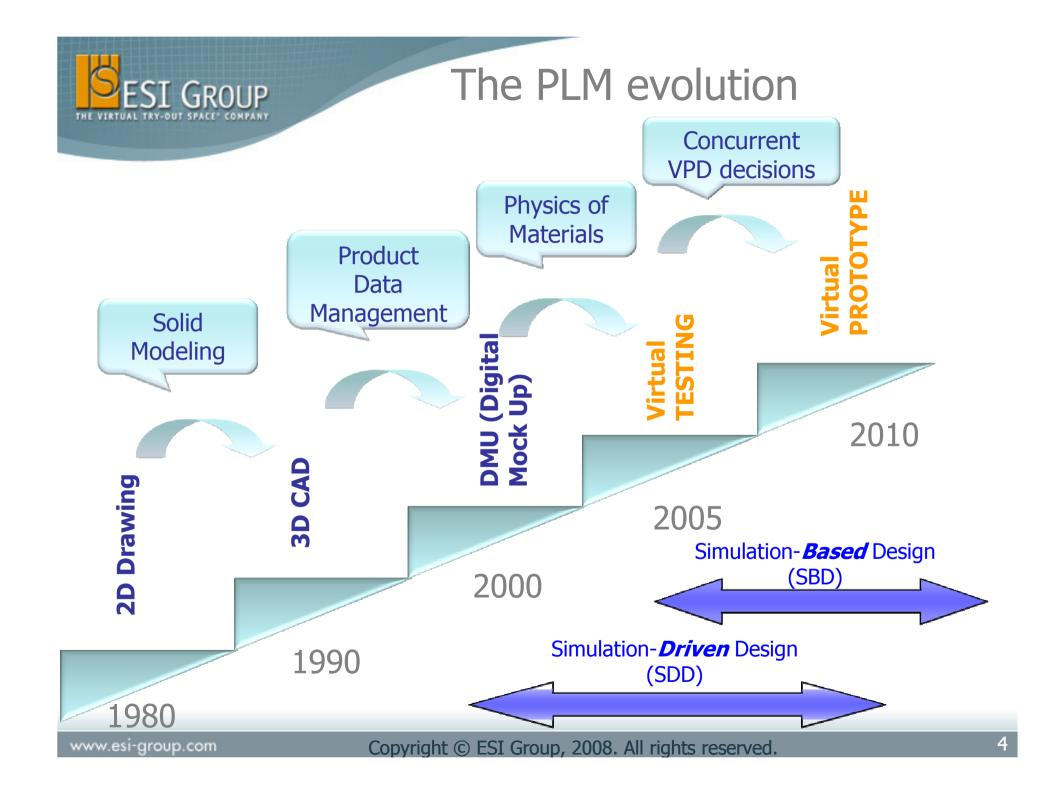
Software
& Services for
Simulation-Based
Design



2020: A glance of the future

- An analysis of the history of technology shows that technological change is exponential, contrary to the common-sense "intuitive linear" view.
 - So we won't experience 100 years of progress in the 21st century -- it will be more like 20,000 years of progress
- Within a few decades, machine intelligence will surpass human intelligence, leading to The Singularity –

By Randy Kurzweil "The singulartiy is near"





Components for "SBD"

Support System

Decision







Biomechanics



Fluid Dynamics



Vibro Acoustics



System Integration

Shock/ Impact



Integrated Best Practices

Performance Evaluation Manufacturing

Engineering Services

Composite Materials



Welding/ Heat Treatment / Assembly



Electromagnetism



Multi-Physics





The value of simulation



Manage the simulation content and synchronize data and resources for multi-domain management within the PLM process

Extended value chain for simulation through the combination of multiple solutions sharing the same adaptive compute model per domain

CAE solutions for virtual component testing per domain



Virtual component testing

- 1st Generation simulation solution
 - Solve single engineering problems
 - Enables the virtual component testing
 - Validated through hardware prototype
 - Defines circumstances and limits of the design



Energy - LED design

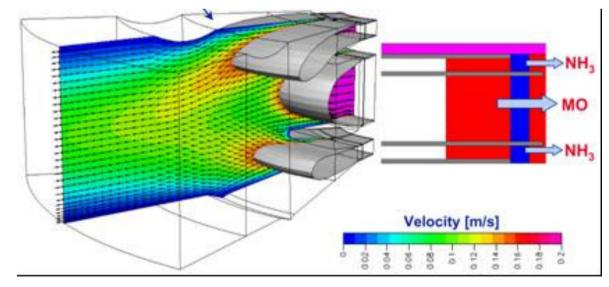
AIXTRON

Improvement of reliability and design costs reduction for new LED

(Energy saving; cleaner energy : reduction of CO2)



Example of architectural lighting using LED



Simulation a gaz injector in AIXTRON Planetary Reactor® using CFD ACE+

Courtesy: AIXTRON



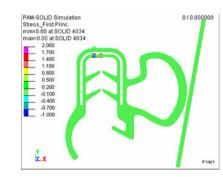
Simulation value chain

- 2nd Generation "Simulation value chain"
 - Chain multiple simulation solutions
 - Cover all physics per engineering domain
 - Use of single compute models
 - Control, adapt, transform models as required
 - Enables the use of full virtual prototypes

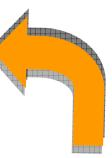



Door Closing and Slamming

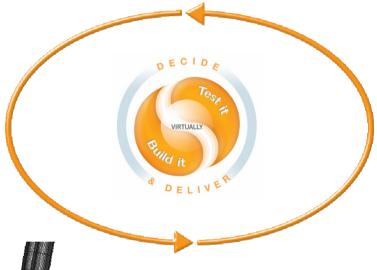


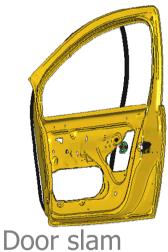



2-D Seal functional simulation



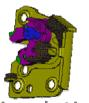












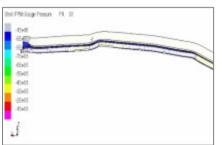
Mechanical simulation of locking mechanism






Airbag Design









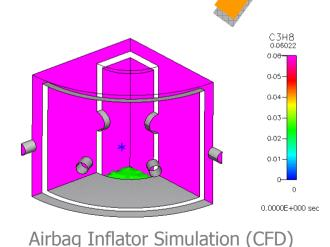
Shift FM Sauge Pomice: PE

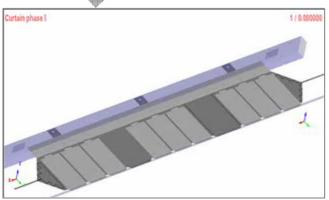
Airbag Design and Model Validation Test vs. Simulation

Integration into the Trim Structure (Assembly)



Full Integration into the vehicle (Safety)

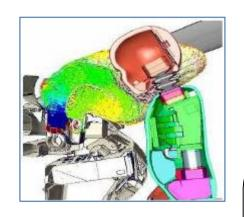




Airbag Folding (Manufacturing)

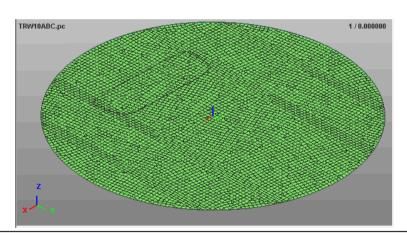


Airbag simulation value chain



Airbag Deployment





Folding time Depl

Deployment: Simulation Time

2-3 weeks
Interactive + Simulation tools

2-3 days Overnight Automated folding process 16 procs.

5 days 1 proc.

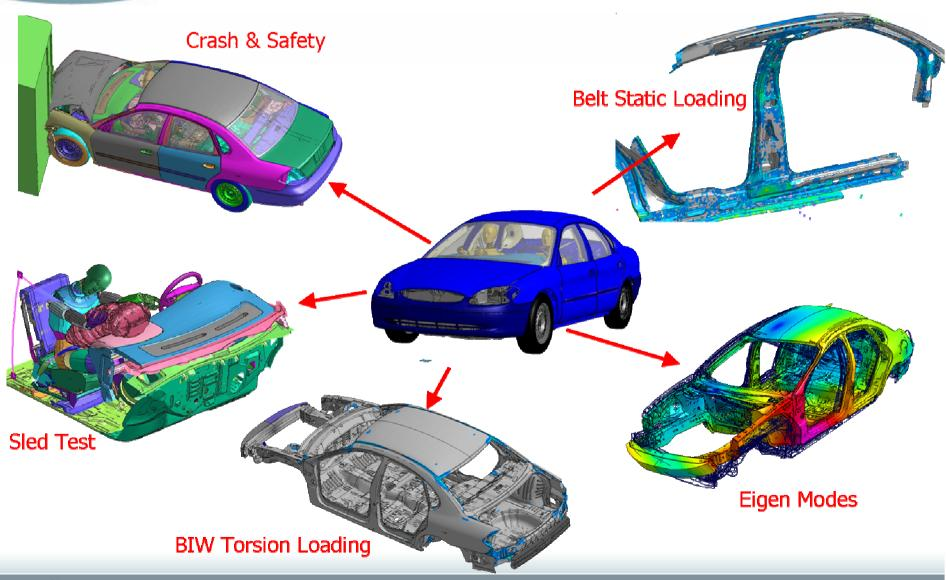


Combine Crash/Safety/NVH

- One single model for vehicle performance
- Process chaining reduce significantly double-work, remodelling effort and errors



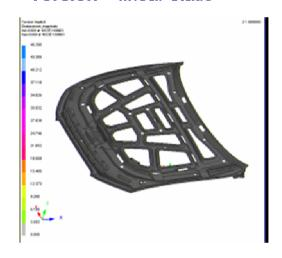
Automotive simulation tasks



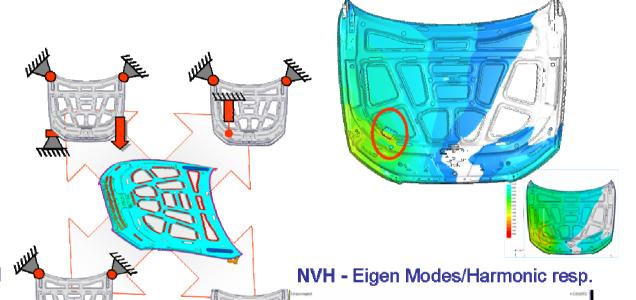


Process chain front hood

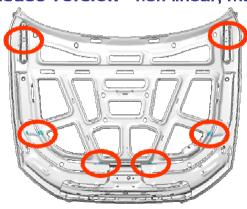
Torsion - linear static

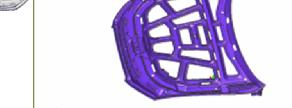


Support spring release - non-linear, geometric



Misuse Torsion - non linear, material





Courtesy Audi



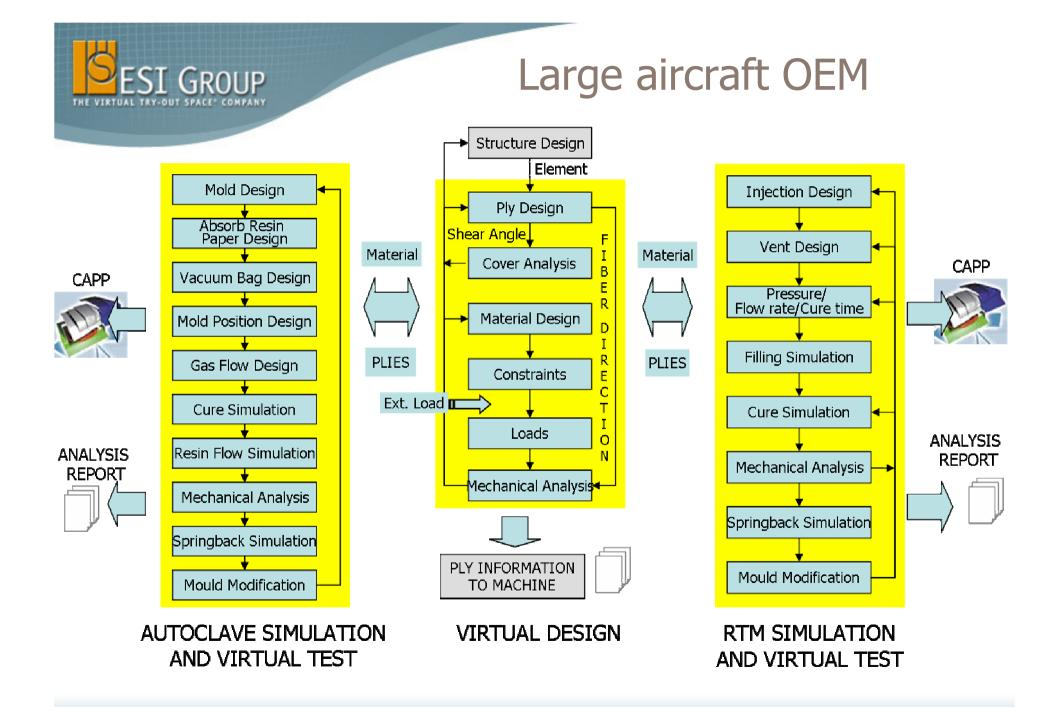
Managed simulation environment

- 3rd Generation "CAE content and team management"
 - Synchronized in the PDM process
 - Knowledge catalogue for pre-validated models
 - Full view on simulation project status
 - Enables simulation based design as integral part of PLM strategy



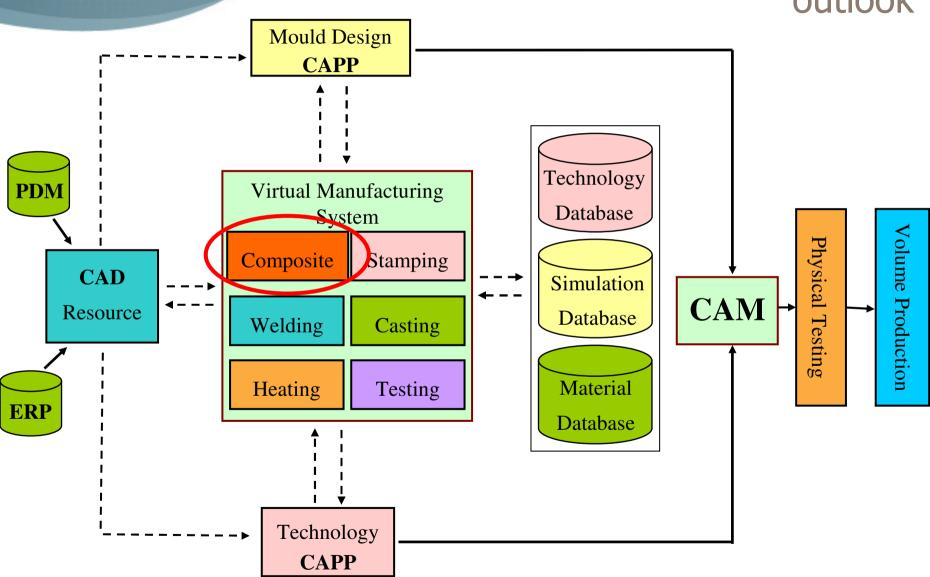
Virtual composite system

- Composite Design and Simulation
- Process Standardization
- Knowledge Management
- Improve communication and performance
- Improve design and simulation standards



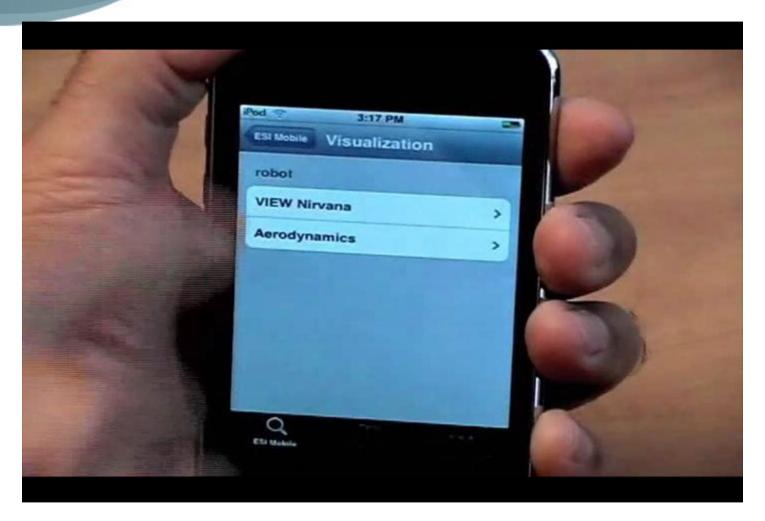


Manufacturing simulation system outlook





One more thing



Available NOW! – visit Apple's AppStore and download



Thank You!

